


## Learn how to hand sew on a Moley patch

You will need:

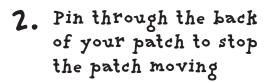
- 1. Pins
- 2. A needle
- 3. Some thread
- 4. A thimble (optional)
- 5. Scissors




9-step guide



1. Decide where you want to sew your patch








3. Take your thread and cut a length a bit longer than your arm

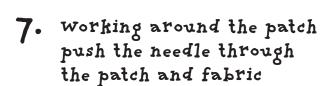
4. Thread the needle by poking thread through the hole at the top



Continued...



6. Push the needle through from the back of the patch so the knot is held in place





8. When you have sewn all the way round pull the needle back through to the back of the clothing



9. Make some stitches that make a loop and thread your needle through the loop to make a knot. Then chop the thread



ALL DONE!



© 2024 Two Daughters Entertainment Ltd. \*photo credit Pawprint Family